

AGENDA

PUBLIC SAFETY COMMISSION

10300 Torre Avenue, City Hall, Emergency Operations Center Thursday, March 14, 2024 6:00 PM

ROLL CALL

APPROVAL OF MINUTES

<u>Subject</u>: Minutes from January 11, 2024
 <u>Recommended Action</u>: Approve Minutes from January 11, 2024
 <u>A- Draft Minutes</u>

POSTPONEMENTS

ORAL COMMUNICATIONS

This portion of the meeting is reserved for persons wishing to address the Commission on any matter within the jurisdiction of the Commission and not on the agenda. Speakers are limited to three (3) minutes. In most cases, State law will prohibit the Commission from making any decisions with respect to a matter not on the agenda.

WRITTEN COMMUNICATIONS

OLD BUSINESS

<u>Subject</u>: Public Safety Forum
 <u>Recommended Action</u>: Receive an Updated Report on the Public Safety Forum
 Presenter: Thomas Chin, Emergency Manager, City of Cupertino

NEW BUSINESS

- <u>Subject</u>: Election of Public Safety Commission Chair and Vice Chair for calendar year 2024
 <u>Recommended Action</u>: Elect Chair and Vice Chair for the term ending January 31, 2025 Presenter: Thomas Chin, Emergency Manager, City of Cupertino
- <u>Subject</u>: Sheriff's Office Teen Academy
 <u>Recommended Action</u>: Receive a Report on the Sheriff's Office Teen Academy 2024
 Presenter: Lieutenant Jason Brown

Public Safety Commission	Agenda	March 14, 2024

5. <u>Subject</u>: Report on the Office of Emergency Management Volunteer Programs <u>Recommended Action</u>: Receive a report from the City of Cupertino on the Office of Emergency Management (OEM) Volunteer activity, including REACH, Block Leaders, Neighborhood Watch, and Cupertino Citizen Corps programs

Presenter: Meredith Albert, Emergency Management Analyst, City of Cupertino <u>Staff Report Volunteer Programs</u> <u>A - Volunteer Programs Overview 2023</u> <u>B - Citizen Corps 2023 Report</u> <u>C - REACH Report 2023</u>

STAFF AND COMMISSION REPORTS

- <u>Subject</u>: Report by the Santa Clara County Fire District <u>Recommended Action</u>: Receive a Report by the Santa Clara County Fire District Presenter: Deputy Chief Hector Estrada <u>A - Public Safety Report - Jan 2024</u>
- <u>Subject</u>: Report by the Santa Clara County Sheriff's Office Recommended Action: Receive a Report by the Santa Clara County Sheriff's Office Presenter: Lieutenant Jason Brown <u>Recommended Action</u>: Receive a Report by the Santa Clara County Sheriff's Office Presenter: Lieutenant Jason Brown <u>A - City of Cupertino Public Safety Report for Jan 2024</u>
- <u>Subject</u>: Report by the City of Cupertino Office of Emergency Management <u>Recommended Action</u>: Receive report by the City of Cupertino Office of Emergency Management Presenter: Meredith Albert, Emergency Management Analyst, City of Cupertino <u>A - Staff Report Office of Emergency Management</u>
- 9. <u>Subject</u>: Commissioner's Reports <u>Recommended Action</u>: Receive Commissioners' reports

FUTURE AGENDA SETTING

ADJOURNMENT

In compliance with the Americans with Disabilities Act (ADA), anyone who is planning to attend this meeting who is visually or hearing impaired or has any disability that needs special assistance should call the City Clerk's Office at 408-777-3223, at least 48 hours in advance of the meeting to arrange for assistance. In addition, upon request, in advance, by a person with a disability, meeting agendas and writings distributed for the meeting that are public records will be made available in the appropriate

alternative format.

Any writings or documents provided to a majority of the members after publication of the agenda will be made available for public inspection. Please contact the City Clerk's Office in City Hall located at 10300 Torre Avenue, Cupertino, California 95014, during normal business hours.

IMPORTANT NOTICE: Please be advised that pursuant to Cupertino Municipal Code section 2.08.100 written communications sent to the Cupertino City Council, Commissioners or City staff concerning a matter on the agenda are included as supplemental material to the agendized item. These written communications are accessible to the public through the City's website and kept in packet archives. Do not include any personal or private information in written communications to the City that you do not wish to make public, as written communications are considered public records and will be made publicly available on the City website.

Members of the public are entitled to address the members concerning any item that is described in the notice or agenda for this meeting, before or during consideration of that item. If you wish to address the members on any other item not on the agenda, you may do so during the public comment.



Agenda Item

24-13021

Agenda Date: 3/14/2024 Agenda #: 1.

Subject: Minutes from January 11, 2024

Approve Minutes from January 11, 2024

4

CUPERTINO PUBLIC SAFETY COMMISSION MEETING MINUTES Thursday, January 11, 2024, 6:00 p.m. City Hall, 10300 Torre Avenue

CALL TO ORDER

Chair Shan called to order this Cupertino Public Safety Commission meeting at 6:07 p.m. on Thursday, January 11, 2024.

ROLL CALL

Commissioners Present:	Chair Eric Shan Vice Chair Tiffany Wang Lakshminarasimha Ankireddipally (Commissioner ALN)
Commissioners Absent:	Bobby Toda
	Rohan Pandit (Arrived 6:13 pm, left at 7:06)
Staff Present:	Captain Neil Valenzuela, Santa Clara County Sheriff's Office
	Lieutenant Ryan McGuire, Santa Clara County Sheriff's Office
	Deputy Chief Hector Estrada, Santa Clara County Fire Department
	Tom Chin, Emergency Manager, City of Cupertino Meredith Albert, Emergency Management Analyst, City of Cupertino

APPROVAL OF MINUTES

<u>Subject</u>: Minutes from Nov 9, 2023
 <u>Recommended Action</u>: Approve minutes from Nov 9, 2023
 Commissioner ALN motioned to approve the minutes; Commissioner Wang seconded the motion; Ayes: ALN, Wang, Shan. Noes: None. Abstain: None. Absent: Toda, Pandit.

POSTPONEMENTS

None

ORAL COMMUNICATION

None

WRITTEN COMMUNICATION

None

OLD BUSINESS

2. <u>Subject</u>: Public Safety Forum

<u>Recommended Action:</u> Receive an updated report on the Public Safety Forum <u>Presenter:</u> Tom Chin

The format for the 2024 Public Safety Forum, which will be held on October 17, 2024, was discussed. Emergency Manager Chin suggested changing the presentation-style format to a town hall-style meeting with a panel that includes the elected sheriff, the appointed county fire chief, and the city manager. It was recommended that the Commission consider inviting a superintendent from a local school district to participate.

NEW BUSINESS

Subject: Discuss City Council Work Program Items for 2024
 <u>Recommended Action:</u> Recommend City Council Work Program Items for 2024
 <u>Presenter:</u> Tom Chin

Commissioners reviewed the 2024 City Work Program Recommendations. Santa Clara County Sheriff's Office liaison Captain Valenzuela answered clarifying questions about the current state of crime in the commercial area and the context for the gun storage ordinance in Cupertino. Captain Valenzuela explained that the County has a safe gun storage ordinance applicable to unincorporated areas.

Chair Shan asked commissioners to consider reaffirming three priority items. ALN motioned to reaffirm existing public safety in commercial and residential areas. Chair Shan seconded the motion. Roll call vote. Ayes: ALN, Wang, Shan, Pandit. Noes: None. Abstain: None. Absent: Toda, Pandit.

STAFF AND COMMISSION REPORTS

 Subject: Report by the Santa Clara County Fire District <u>Recommended Action</u>: Receive a report by the Santa Clara County Fire District Liaison <u>Presenter</u>: Deputy Fire Chief Hector Estrada

Deputy Chief Estrada reviewed the November and December Santa Clara County Fire

District reports. Deputy Chief Estrada reviewed the total number of responses for 2023, highlighting that total call volume continues trending up 3% annually. Incident response was examined for each month. The dollar amount for fire damage in December was unusually high based on a single-structure fire involving a multi-unit residential complex. Deputy Chief Estrada indicated that the Fire District is considering revising the Public Safety Commission Reports format.

<u>Subject:</u> Report by the Santa Clara County Sheriff's Office
 <u>Recommended Action:</u> Receive a report by the Santa Clara County Sheriff's Office
 Liaison
 <u>Presenter:</u> Captain Neil Valenzuela and Watch Commander Lt. Ryan McGuire

Captain Valenzuela indicated that the Sheriff's Office hired a new Communications Specialist to help facilitate information sharing between the Sheriff's Office and the community. Captain Valenzuela reviewed the ways emergency calls are classified and summarized. The prioritization scheme (1-3) helps to characterize the urgency of different calls. Captain Valenzuela highlighted increased crimes classified as commercial burglaries or identity theft in 2023 over the past years. Offenses classified as residential burglary, vehicle burglary, or grand theft have decreased over the same period.

6. <u>Subject:</u> Report by the City of Cupertino

<u>Recommended Action:</u> Receive a report by the City of Cupertino Staff Liaison <u>Presenter:</u> Meredith Albert

Meredith Albert indicated that the County Multi-Jurisdictional Hazard Mitigation Plan is still under review by the State and needs to be reviewed by FEMA before returning for presentation to the Public Safety Commission. Meredith Albert reviewed the 2023- 2024 EOC staff training and exercise program.

<u>Subject:</u> Block Leader and Cupertino Citizen Corps Program Review
 <u>Recommended Action:</u> Receive a Presentation on Block Leader and Citizen Corps
 <u>Presenter:</u> Meredith Albert

Meredith Albert reviewed the status of the Neighbor-to-Neighbor grant awarded to the Block Leader program by CalVolunteers. Meredith Albert reviewed the status of the Block Leader REACH program for 2023.

8. <u>Subject</u>: Commissioner's Reports <u>Recommended Action</u>: Receive Commissioners' reports

FUTURE AGENDA SETTING

None

ADJOURNMENT

Chair Shan adjourned the Public Safety Commission meeting at 7:29 p.m.

SUBMITTED BY:

Thomas Chin Staff Liaison to the Public Safety Commission Emergency Services Coordinator City of Cupertino

Approval date

APPROVED BY:

Thomas Chin, Staff Liaison Date



Agenda Item

24-13022

Agenda Date: 3/14/2024 Agenda #: 2.

Subject: Public Safety Forum

Receive an Updated Report on the Public Safety Forum

Presenter: Thomas Chin, Emergency Manager, City of Cupertino

9



Agenda Item

24-13023

Agenda Date: 3/14/2024 Agenda #: 3.

Subject: Election of Public Safety Commission Chair and Vice Chair for calendar year 2024

Elect Chair and Vice Chair for the term ending January 31, 2025

Presenter: Thomas Chin, Emergency Manager, City of Cupertino



Agenda Item

24-13024

Agenda Date: 3/14/2024 Agenda #: 4.

Subject: Sheriff's Office Teen Academy

Receive a Report on the Sheriff's Office Teen Academy 2024

Presenter: Lieutenant Jason Brown

CITY OF CUPERTINO

Agenda Item

24-13025

Agenda Date: 3/14/2024 Agenda #: 5.

Subject: Report on the Office of Emergency Management Volunteer Programs

Receive a report from the City of Cupertino on the Office of Emergency Management (OEM) Volunteer activity, including REACH, Block Leaders, Neighborhood Watch, and Cupertino Citizen Corps programs

Presenter: Meredith Albert, Emergency Management Analyst, City of Cupertino



CITY MANAGER'S OFFICE

CITY HALL 10300 TORRE AVENUE • CUPERTINO, CA 95014-3255 TELEPHONE: (408) 777-3223 • FAX: (408) 777-3366 CUPERTINO.ORG

Public Safety Commission

Report on the Office of Emergency Management Volunteer Programs

<u>Subject</u>

Report on the Office of Emergency Management Volunteer Programs

Recommended Action

Receive a report from the City of Cupertino on the Office of Emergency Management (OEM) Volunteer activity, including Raising Emergency Awareness of Community Hazards (REACH), Block Leaders, Neighborhood Watch, and Cupertino Citizen Corps programs.

Reasons for Recommendation

Volunteers contributed 3,867 hours to the City in 2023. Based on the Bureau of Labor Statistics' average wage in San Jose for Community and Social Service work, this contribution represents a value of \$141,216.00. Participation was highest during winter when volunteers shared emergency messaging about extreme weather events. Volunteer participation for each of the programs affiliated with OEM is detailed in Attachment A. Volunteer programs include the following:

Block Leader Program

The Block Leader Program teaches residents how to get to know neighbors and organize activities so neighbors can more easily communicate. Block leaders receive updates on neighborhood activities and services and are vital links between City Hall and the neighborhoods.

• Neighborhood Watch Program

Neighborhood Watch is a crime prevention program that enlists the active participation of residents in cooperation with law enforcement to reduce crime in their communities.

Citizen Corps Program

Cupertino Citizen Corps is a network of volunteer groups essential to the City's preparedness and resilience. This Program includes the Cupertino Amateur Radio Emergency Service (CARES), Cupertino Emergency Response Team (CERT), and the Medical Reserve Corps (MRC). Attachment B includes a detailed summary of Citizen Corps activities for 2023.

• REACH Program (Raising Emergency Awareness of Community Hazards)

The REACH program shares public messaging about extreme weather events with the community through all OEM registered volunteers. It provides the City and the community with a tool to amplify public safety information widely among residents, focusing on reaching vulnerable populations. Activity for the REACH program in 2023 is included in Attachment C.

Sustainability Impact

No sustainability impact.

Fiscal Impact

To affix a value to volunteer time, OEM looked for a way to consider the hourly wage volunteers would make as employees of the City. Volunteers contribute a broad scope of work that aligns most closely with the Community and Social Service category of work reported by the <u>Bureau of Labor Statistics (BLS)</u>. ¹According to the BLS, the average hourly wage in San Jose for Community and Social Service work is \$38.51. This wage is multiplied by 2,667 hours worked by OEM volunteers in 2023, which yields \$148,901.00. This estimate does not account for the range of volunteer activities throughout the year, which may be valued above or below the BLS estimate. The estimate offers an initial measurement of the value of volunteer time to the city.

Est	imated Value of Volunteer Time 2	023
Bureau of Labor Statistics	City Office of Emergency	Approximate cost savings
Community and Social Service	Management Hours	based on BLS hourly wage
Work Hourly Wage in San Jose,	contributed by volunteers in	estimate
2022	2023	
\$38.51 x	2691.77 hrs (Citizen Corps)	=\$103,660.00
\$38.51 x	689.12 hrs (Block Leaders)	=\$26,538.00
\$38.51 x	485.68 (Neighborhood Watch)	=\$18,703.00
	Total 3866.57 hrs	=\$148,901.00

<u>Prepared by</u>: Meredith Albert, Emergency Management Analyst, Office of Emergency Management <u>Approved for Submission by</u> Tom Chin, Emergency Manager, Staff Liaison to the Public Safety Commission

Attachments:

- A Volunteer Programs Overview 2023 Report
- B Cupertino Citizen Corps 2023 Report
- C Raising Emergency Awareness of Community Hazards 2023 Report

¹ https://www.bls.gov/regions/west/news-release/occupationalemploymentandwages_sanjose.htm

PSC 03-14-24 15 of 34



CITY MANAGER'S OFFICE

CITY HALL 10300 TORRE AVENUE • CUPERTINO, CA 95014-3255 TELEPHONE: (408) 777-3223 • FAX: (408) 777-3366 CUPERTINO.ORG

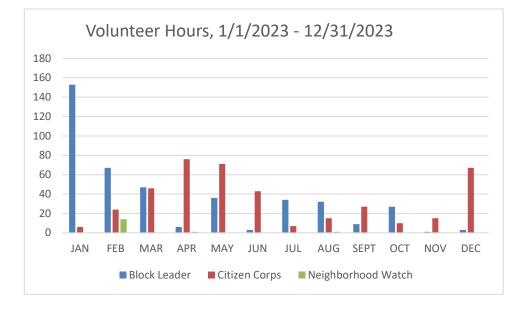
Public Safety Commission Report on the Office of Emergency Management Volunteer Program

A – Volunteer Programs Overview 2023 Report

The Volunteer Programs Overview 2023 report summarizes volunteer hours for each program affiliated with the Office of Emergency Management in 2023. Volunteers spent 3,866.57 hours participating in the three programs in 2023. The Cupertino Citizen Corps program contributed the most hours, with the highest number of volunteers and average contribution per volunteer in 2023. Block Leaders and Neighborhood Watch participated more during the winter months. In the winter, these volunteers participated in community outreach efforts as part of the Raising Emergency Awareness of Community Hazards (REACH) program during periods of extreme weather.

Accomplishments 2023:

20	023 Volunteer Program Participatio	on
Block Leader Program	Citizen Corps Program	Neighborhood Watch Program
Total Hours 689.12	Total Hours 2691.77	Total Hours 485.68
Number of volunteers 109.00	Number of volunteers 127.00	Number of volunteers 43.00
Average per Volunteer 6.3	Average per Volunteer 21.20	Average per Volunteer 11.29



1

PSC 03-14-24 16 of 34



CITY MANAGER'S OFFICE

CITY HALL 10300 TORRE AVENUE • CUPERTINO, CA 95014-3255 TELEPHONE: (408) 777-3223 • FAX: (408) 777-3366 CUPERTINO.ORG

Public Safety Commission Report on the Office of Emergency Management Volunteer Program

B – Cupertino Citizen Corps 2023 Report

The Cupertino Citizen Corps report summarizes the Organization's Activities in the calendar year 2023 and offers a summary of membership and program metrics. It was prepared by Ken Ericksen, the Citizen Corps Coordinator, on December 31, 2023. The Cupertino Citizen Corps is a network of volunteer groups essential to the City's preparedness and resilience. This Program includes the Cupertino Amateur Radio Emergency Service (CARES), Cupertino Emergency Response Team (CERT), and the Medical Reserve Corps (MRC).

Accomplishments 2023:

- 1063 (Cupertino Citizen Corps Volunteers), 2777 hours volunteered, 127 active volunteers averaging 21 hours of participation
- 49 new volunteers registered through the volunteer management platform
- Monthly emergency preparedness training classes offered
- Ongoing training provided for each Cupertino Citizen Corps program (CARES, CERT, and MRC)
- CARES volunteers validated the communications capability of GMRS/FRS radios monthly
- Emergency preparedness month (September) activities conducted to familiarize the community with the six emergency storage locations and gathering sites, known as ARKs, located throughout Cupertino.
- Emergency preparedness presentations provided to the Community: 3 Block Parties, 1 Safety presentation in conjunction with Santa Clara County Sheriff's Office
- A Cupertino Citizen Corps orientation for six graduates residents
- Reporting on neighborhood conditions during one extreme weather event in March, 2023
- Monthly email communication between the City and volunteers
- Support for City events including Volunteer Fair, Earth Day Festival, the Cupertino Fun Festival where volunteers provided first aid and communications capabilities
- NACCHO Grant awarded to MRC for \$25,000.00
- Two recruiting events held for Cupertino Medical Professionals
- Maintenance of City emergency preparedness supplies, including training equipment

PSC 03-14-24 17 of 34



CITY MANAGER'S OFFICE

CITY HALL 10300 TORRE AVENUE • CUPERTINO, CA 95014-3255 TELEPHONE: (408) 777-3223 • FAX: (408) 777-3366 CUPERTINO.ORG

Public Safety Commission Report on the Office of Emergency Management Volunteer Program

C – Raising Emergency Awareness of Community Hazards Report 2023

The Raising Emergency Awareness of Community Hazards (REACH) report summarizes all REACH activities in 2023 and summarizes membership and program metrics. The REACH program shares public safety information related to extreme weather events or air quality and directs residents to resources available to support life safety during these events. Examples include sharing information about the location of public buildings with heating, cooling, or filtered air. The National Weather Service (NWS) issues products with information about weather events based on their prediction for community impacts. The thresholds identified by the NWS trigger the City to utilize the REACH program.

Accomplishments 2023:

- The City shared REACH messages about eleven different public safety events with volunteers participating in OEM volunteer programs in 2023.
- At the City's request, volunteers shared this information with their communities. The table below offers information on how many community members were reached with information during these events.
- City outreach emphasizes the importance of sharing information widely with physical and virtual communities. It encourages volunteers to translate messages if they are comfortable sharing information in another language. Public safety information focuses on tips for reaching and preparing individuals who may be more vulnerable to the impacts of different events, such as older people or people living with inadequate shelter, heating, or cooling.
- Beginning in 2024, the program will enforce the requirement that Block Leaders participate in the REACH program.

Date Sent	Topic	Community Members Reached by Volunteers
1/3/23	Extreme Weather	4644
1/6/23	Continued Storms	4853
2/14/23	Cold Weather	1145
2/21/23	Inclement Weather	3278
3/1/23	Evacuation Maps	696
3/8/23	Inclement Weather	4252
3/13/23	Continued Storms	2585

1

3/20/23	Inclement Weather	4741
6/29/23	Heat Advisory	2690
7/11/23	Excessive Heat Watch	3621
9/20/23	Poor Air Quality	6522

The messaging distribution calculates how public safety information flows between the City and the community through volunteers during periods of extreme weather.



Agenda Item

24-13026

Agenda Date: 3/14/2024 Agenda #: 6.

<u>Subject</u>: Report by the Santa Clara County Fire District

Receive a Report by the Santa Clara County Fire District

Presenter: Deputy Chief Hector Estrada



SANTA CLARA COUNTY FIRE DEPARTMENT

14700 Winchester Blvd., Los Gatos, CA 95032 | (408) 378-4010 | www.sccfd.org

February 14, 2024

Cupertino Public Safety Commission 10300 Torre Avenue Cupertino, CA 95014

Subject: Fire Report for January 2024

To Whom It May Concern:

The January 2024 fire reports for the City of Cupertino are enclosed.

Significant Events (Last Month): No significant events occurred and, consequently, there was no significant fire loss.

- 1. <u>Incident Counts by Year</u> (YTD): This bar graph represents the total incident count for YTD and for the past five years.
- 2. <u>Incident Counts by Month</u>: This bar graphs represents the incident count by month.
- 3. <u>Incident and Response Counts by Hour of Day</u>: This bar graph represents both unique incidents and unit responses by hour of day for the previous 12 months.
- 4. <u>Average Response Times Analysis (by Unit ID)</u>: This table shows the average response times and count by urbanization code for units responding into the jurisdictional boundary.
- 5. <u>Incident Counts by Type</u>: This table provides the volume and percentage of code two and code three calls by incident category.
- 6. <u>Incident Types</u>: This pie chart provides a breakdown of the number of calls by incident category.
- 7. Dollar Loss by Month: This field shows the total dollar loss and incident count for the month.
- 8. <u>Community Education and Risk Reduction Activities</u>: This table shows the total number of attendees, programs, and staff hours at educational events for the month.

Please let me know if you have any questions about the data contained in this report.

Sincerely,

Matt Yost Deputy Chief

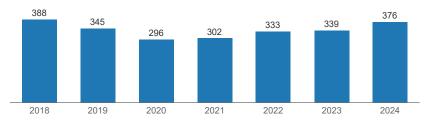
Enclosures cc: Suwanna Kerdkaew, Fire Chief

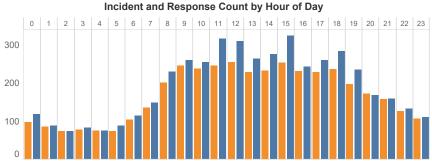
MY:kp

January 2024 - Incident Snapshot

City of Cupertino

Incident Counts by Year (YTD)



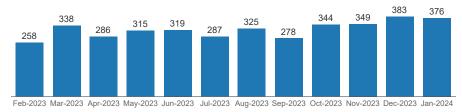


Orange = Incidents | Blue = Responses

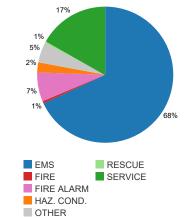
Average Response Times Analysis (by Unit ID, Code 3)

	Urban D	ensities	Rural De	ensities
	Avg. Code 3 Resp. Time	Responses	Avg. Code 3 Resp. Time	Responses
B74	00:03:32	1		
E71	00:04:32	89		
E72	00:04:23	25		
E76	00:06:49	3	00:07:25	2
E77	00:04:56	37	00:04:19	33
H72	00:03:52	1		
T71	00:04:20	22		
Grand Total	00:04:36	178	00:04:29	35

Incident Counts by Month (Last 12 Months)



Incident Counts by Type Incidents % of Total EMS 256 68.09% 63 SERVICE 16.76% FIRE ALARM 26 6.91% OTHER 18 4.79% HAZ. COND. 9 2.39% FIRE 2 0.53% RESCUE 2 0.53% Grand Total 376 100.00%

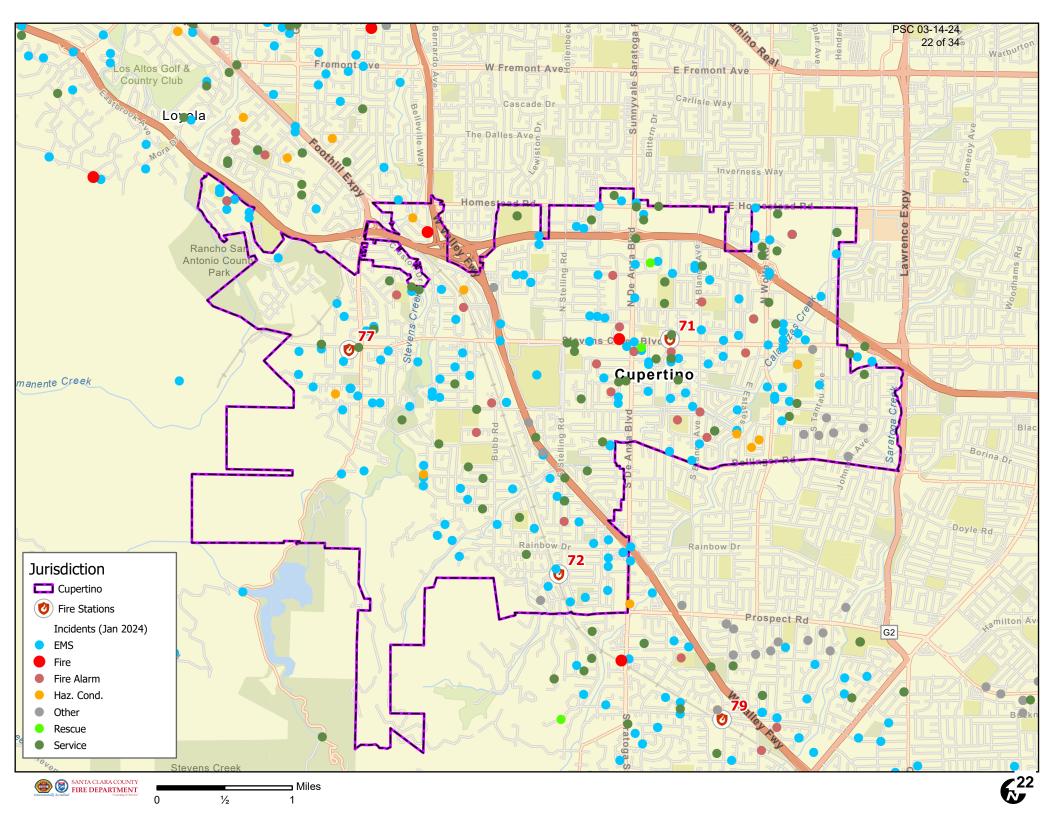


Dollar Loss (January)

\$0.00

Community	Educ	ation	and
Risk Reduc	tion /	Activit	ties

Attendees	Programs	Staff hours
51	3	04:00



CITY OF CUPERTINO

Agenda Item

24-13027

Agenda Date: 3/14/2024 Agenda #: 7.

<u>Subject</u>: Report by the Santa Clara County Sheriff's Office Recommended Action: Receive a Report by the Santa Clara County Sheriff's Office Presenter: Lieutenant Jason Brown

Receive a Report by the Santa Clara County Sheriff's Office

Presenter: Lieutenant Jason Brown

City of Cupertino



January 2024 Statistical Data and Public Safety Report

Office of the Sheriff County of Santa Clara

Response Times for Cupertino 2022 - 2024

					Cupertino 2022																																			
	January February Priority Target Targ		Ŋ		March	ı		April			Мау			June			July			Augus	t	S	eptembe	er		Octobe			ovemb	er	D	ecemb	er	Avg	Total	Target				
Priority	Tim	e Call	ls Ta Ti	rget ime	Time	Calls	Target Time	Time	Calls	Target Time	Time	Calls	Target Time	Time	Calls	Target Time	Time	Calls	Target Time	Time	Calls	Target Time	Time	Calls	Target Time	Time	Calls	Target Time	Time	Calls	Target Time	Time	Calls	Target Tme	Time	Calls	Target Time			Time
1	5.7	87		5	3.97	5	5	4.28	10	5	2.57	7	5	2.45	8	5	3.00	9	5	3.82	5	5	5.80	5	5	6.32	9	5	6.16	5	5	14.40	1	5	5.40	10	5	5.33	81	5
2	6.74	4 349	Э	9	6.83	303	9	7.28	342	9	6.97	374	9	6.39	351	9	6.60	431	9	7.65	343	9	6.28	357	9	6.07	367	9	7.69	357	9	7.24	338	9	7.51	382	9	6.94	4294	9
3	12.0	3 253	3	20	12.33	263	20	9.94	282	20	11.60	248	20	10.85	274	20	16.29	290	20	11.54	268	20	13.62	307	20	9.86	254	20	10.81	323	20	11.55	244	20	10.29	243	20	11.73	3249	20

						Cupertino 2023																																	
	January February Priority Target Targ			iry		Mar	ch		April			May			June			July			Augus	t	S	eptemb	per		Octobe	r	N	lovemb	per	D	ecemb	er	Avg	Total	Target		
Priority	Tim	e Calls	Targe Time	- I Ime	e Calls	Target Time	t Time	Calls	Target	Time		Target Time	Time	Calls	Target Time	Time		Target Time		Calls	Target Time	Time	Calls	Target Time	i iime	Calls	Target Time	Time	(alls	Target Time	Time	Calls	Target Time	Time	Calls	Target Time	Time		Time
1	7.8	16	5	4.96	6	5	4.45	13	5	7.64	8	5	4.41	6	5	7.61	11	5	5.00	8	5	3.65	11	5	0.92	3	5	9.90	3	5	7.11	4	5	8.10	1	5	5.96	80	5
2	6.7	7 345	9	9.84	ł 355	9	8.15	386	9	7.60	328	9	7.36	336	9	7.33	369	9	7.68	381	9	9.26	379	9	4.30	425	9	6.92	478	9	6.16	461	9	5.84	424	9	7.27	4667	9
3	14.0	3 242	20	13.2	2 220	20	13.55	5 291	20	14.42	242	20	14.42	241	20	15.31	286	20	13.40	291	20	11.64	289	20	5.40	401	20	5.66	378	20	6.54	314	20	6.44	292	20	11.17	3487	20

															Cup	pertin	o 202 4	4																	
	January February					April			May			June			July		Aug	ust	Se	epteml	ber	C	October		No	vembe	r	Dec	ember		Avg	Total T	Target		
Priority	Time	Calls	Target Time	Time Calls Targ	et Tir	ne Calls	arget Time	Time Calls	Target Time	Time	Calls	Target Time	Time	Calls	Target Time	Time	Calls	Target . Time	Time Cal	ls Target Time	Time	Calls	Target Time	Time		Target Time	Time	Calls T	arget Time	Time C				Calls	
1	7.38	6	5	5			5		5			5			5			5		5			5			5			5			5	7.38	6	5
2	5.99	446	9	9			9		9			9			9			9		9			9			9			9			9	5.99	446	9
3	7.22	308	20	20			20		20			20			20			20		20			20			20			20		2	20	7.22	308	20

City of Cupertino Public Safety Report Selected Crimes

	<u>Code</u>	Year	Jan	Feb	Mar	Apr	May	Jun	Jul	Aug	Sep	Oct	Nov	Dec	TOTAL
Dobhony	2110 2115	2022	5	2	2	3	1	3	1	1	0	0	1	1	20
Robbery	2110 2115	2023	1	3	3	2	1	1	2	1	0	0	6	2	22
		2024	3												3
	Year	Jan	Feb	Mar	Apr	May	Jun	Jul	Aug	Sep	Oct	Nov	Dec	TOTAL	
Burglary,	4590	2022	4	7	5	6	6	6	7	6	9	7	11	11	85
Residential	4590	2023	11	4	9	6	4	3	3	8	8	4	5	3	68
		2024	9												9
		Year	Jan	Feb	Mar	Apr	May	Jun	Jul	Aug	Sep	Oct	Nov	Dec	TOTAL
Burglary,	4501 4500	2022	9	8	7	6	8	4	12	10	11	10	5	5	95
Commercial	4591 4592	2023	9	6	5	4	10	15	12	12	6	5	14	11	109
		2024	7												7
		Year	Jan	Feb	Mar	Apr	May	Jun	Jul	Aug	Sep	Oct	Nov	Dec	TOTAL
Burglary,		2022	17	27	19	13	15	16	7	8	7	13	6	5	153
Vehicle	4593	2023	13	20	10	9	4	7	8	10	7	4	3	14	109
		2024	8				•				-	•			8
		Year	Jan	Feb	Mar	Apr	May	Jun	Jul	Aug	Sep	Oct	Nov	Dec	TOTAL
Grand Theft 4870		2022	15	33	23	16	17	17	20	19	8	28	17	4	217
	4870	2023	12	11	19	12	7	23	8	11	6	5	12	7	133
		2024	15								-				15
		Year	Jan	Feb	Mar	Apr	May	Jun	Jul	Aug	Sep	Oct	Nov	Dec	TOTAL
Auto Theft		2022	2	14	6	5	2	7	6	5	3	3	2	2	57
	4703	2023	3	5	2	4	3	2	3	4	2	7	5	1	41
		2024	3	5		-				•		,		-	3
		Year	Jan	Feb	Mar	Apr	May	Jun	Jul	Aug	Sep	Oct	Nov	Dec	TOTAL
		2022	13	17	10	8	5	10	7	4	2	10	8	8	101
Vandalism	5940 5941	2022	10	3	7	5	9	10	7	6	11	5	2	2	78
		2023	2	5	/	5	5	11	/	0	11	5	2	2	2
		Year	Jan	Feb	Mar	Apr	May	Jun	Jul	Aug	Sep	Oct	Nov	Dec	TOTAL
Identity Theft		2022	12	8	7	8	15	12	4	15	15	17	18	11	142
Forgery	4700 4702	2022	12	15	11	17	10	12	17	8	19	15	16	6	158
Fraud		2023	11	15	11	1/	10	15	1/	0	19	15	10	0	138
		Year	Jan	Feb	Mar	Apr	May	Jun	Jul	Aug	Sep	Oct	Nov	Dec	TOTAL
Domestic		2022	Jail	2		Apr 4	-	7		Aug 1	5	3	5	1	43
	2430 2730	2022	5	3	6 2	4 6	4	7	4	6	2	2	6	6	43 51
Violence				5	2	0	Ζ	/	4	0	2	2	0	0	
		2024	2	5 -1			Massa		71		C	0-1	Nasa	Dee	2
Simple &	2400 2401	Year	Jan	Feb	Mar	Apr	May	Jun	Jul	Aug	Sep	Oct	Nov	Dec	TOTAL
Aggravated	2402 2403	2022	3	4 5	3	0	5	4	3	3	2	3	2	5	37
Assaults	2404 2405	2023	3	5	3	7	4	4	5	5	8	1	0	3	48
		2024	3			_									3
	2610 2615	Year	Jan	Feb	Mar	Apr	May	Jun	Jul	Aug	Sep	Oct	Nov	Dec	TOTAL
Sex Crimes	2880 2885	2022	0	3	2	2	2	3	2	1	2	1	1	2	21
	2890 2895	2023	0	1	4	1	1	3	4	0	2	2	2	0	20
		2024	0												0

City of Cupertino Public Safety Report Traffic Related Activity – Patrol Units

	<u>Code</u>	Year	Jan	Feb	Mar	Apr	May	Jun	Jul	Aug	Sep	Oct	Nov	Dec	TOTAL
Moving	8300	2022	11	7	21	33	14	12	10	14	13	16	6	8	165
Violations	8300	2023	6	11	13	22	7	9	10	11	9	4	9	9	120
		2024	8												8
		Year	Jan	Feb	Mar	Apr	May	Jun	Jul	Aug	Sep	Oct	Nov	Dec	TOTAL
Speeding	8305	2022	8	2	8	8	3	3	6	5	10	6	6	4	69
Citations	8305	2023	6	8	6	3	6	5	4	2	5	4	1	3	53
		2024	3												3
		Year	Jan	Feb	Mar	Apr	May	Jun	Jul	Aug	Sep	Oct	Nov	Dec	TOTAL
Other	8310 8315 8320	2022	67	47	47	85	38	41	42	60	54	59	42	28	610
Citations	8325 8330 8335	2023	39	58	49	44	60	88	76	91	109	97	56	53	820
		2024	81												81
		Year	Jan	Feb	Mar	Apr	May	Jun	Jul	Aug	Sep	Oct	Nov	Dec	TOTAL
DUIs	8500 8505 8510	2022	3	5	3	5	2	1	3	5	5	1	1	2	36
DUIS	8300 8302 8310	2023	4	2	1	2	0	2	3	4	2	4	2	1	27
		2024	1												1
	8000 8005 8030 8035	Year	Jan	Feb	Mar	Apr	May	Jun	Jul	Aug	Sep	Oct	Nov	Dec	TOTAL
Accidents,		2022	4	2	2	1	7	7	8	6	3	6	1	1	48
Injury		2023	3	1	1	2	7	3	6	3	5	4	3	3	41
		2024	3												3
Accidents,		Year	Jan	Feb	Mar	Apr	May	Jun	Jul	Aug	Sep	Oct	Nov	Dec	TOTAL
-	8010 8015 8020	2022	10	5	4	10	9	10	6	7	8	5	5	9	88
Property	8025 8040 8045	2023	3	7	6	8	8	9	10	20	7	10	8	9	105
Damage		2024	15												15
		Year	Jan	Feb	Mar	Apr	May	Jun	Jul	Aug	Sep	Oct	Nov	Dec	TOTAL
Accidente DUIT		2022	1	0	1	1	0	0	1	0	0	0	0	0	4
Accidents, DUI	0000 0000 0000	2023	1	0	0	0	1	0	0	0	1	0	0	0	3
		2024	1												1

27

City of Cupertino Public Safety Report Traffic Related Activity – Traffic Units

	<u>Code</u>	Year	Jan	Feb	Mar	Apr	May	Jun	Jul	Aug	Sep	Oct	Nov	Dec	TOTAL
Moving	8300	2022	74	166	193	77	143	124	106	98	153	130	94	103	1461
Violations	8500	2023	193	103	135	90	134	126	64	84	97	99	127	84	1336
		2024	77												77
		Year	Jan	Feb	Mar	Apr	Мау	Jun	Jul	Aug	Sep	Oct	Nov	Dec	TOTAL
Speeding	8305	2022	109	197	200	135	206	107	32	21	64	38	45	20	1174
Citations	8305	2023	38	16	19	21	84	55	93	57	52	50	51	34	570
		2024	17												17
		Year	Jan	Feb	Mar	Apr	May	Jun	Jul	Aug	Sep	Oct	Nov	Dec	TOTAL
Other	8310 8315 8320	2022	144	148	197	106	154	80	53	49	93	125	115	72	1336
Citations	8325 8330 8335	2023	152	71	85	134	120	78	62	77	131	89	91	73	1163
		2024	75												75
		Year	Jan	Feb	Mar	Apr	May	Jun	Jul	Aug	Sep	Oct	Nov	Dec	TOTAL
DUIs	8500 8505 8510	2022	0	0	0	0	0	0	0	0	0	0	0	0	0
DOIS	0300 0303 0310	2023	1	0	0	0	0	1	0	0	0	0	0	0	2
		2024	0												0
	8000 8005 8030 8035	Year	Jan	Feb	Mar	Apr	May	Jun	Jul	Aug	Sep	Oct	Nov	Dec	TOTAL
Accidents,		2022	4	3	5	7	4	5	5	4	5	4	6	4	56
Injury		2023	4	3	5	2	3	5	7	8	4	5	3	1	50
		2024	5												5
Accidents,		Year	Jan	Feb	Mar	Apr	Мау	Jun	Jul	Aug	Sep	Oct	Nov	Dec	TOTAL
Property	8010 8015 8020	2022	9	12	16	19	11	13	10	15	8	16	16	19	164
Damage	8025 8040 8045	2023	25	27	29	12	18	24	26	20	15	21	19	18	254
Damaye		2024	19												19
		Year	Jan	Feb	Mar	Apr	Мау	Jun	Jul	Aug	Sep	Oct	Nov	Dec	TOTAL
Accidents, DUI	8050 8055 8060	2022	0	0	0	0	0	0	0	0	0	0	0	0	0
		2023	0	0	0	0	0	0	0	0	1	0	0	0	1
		2024	0												0

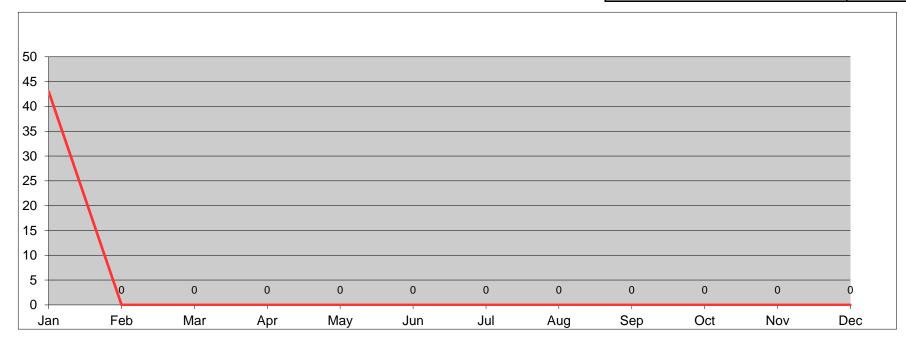
City of Cupertino

Public Safety Report Traffic Related Activity – Patrol and Traffic Units Combined

	<u>Code</u>	Year	Jan	Feb	Mar	Apr	May	Jun	Jul	Aug	Sep	Oct	Nov	Dec	TOTAL
Moving	8300	2022	85	173	214	110	157	136	116	112	166	146	100	111	1626
Violations	8500	2023	199	114	148	112	141	135	74	95	106	103	136	93	1456
		2024	85	0	0	0	0	0	0	0	0	0	0	0	85
		Year	Jan	Feb	Mar	Apr	Мау	Jun	Jul	Aug	Sep	Oct	Nov	Dec	TOTAL
Speeding	8305	2022	117	199	208	143	209	110	38	26	74	44	51	24	1243
Citations	8303	2023	44	24	25	24	90	60	97	59	57	54	52	37	623
		2024	20	0	0	0	0	0	0	0	0	0	0	0	20
		Year	Jan	Feb	Mar	Apr	May	Jun	Jul	Aug	Sep	Oct	Nov	Dec	TOTAL
Other	8310 8315 8320	2022	211	195	244	191	192	121	95	109	147	184	157	100	1946
Citations	8325 8330 8335	2023	191	129	134	178	180	166	138	168	240	186	147	126	1983
		2024	156	0	0	0	0	0	0	0	0	0	0	0	156
	8500 8505 8510	Year	Jan	Feb	Mar	Apr	Мау	Jun	Jul	Aug	Sep	Oct	Nov	Dec	TOTAL
DUIs		2022	3	5	3	5	2	1	3	5	5	1	1	2	36
0013		2023	5	2	1	2	0	3	3	4	2	4	2	1	29
		2024	1	0	0	0	0	0	0	0	0	0	0	0	1
	8000 8005 8030 8035	Year	Jan	Feb	Mar	Apr	May	Jun	Jul	Aug	Sep	Oct	Nov	Dec	TOTAL
Accidents,		2022	8	5	7	8	11	12	13	10	8	10	7	5	104
Injury		2023	7	4	6	4	10	8	13	11	9	9	6	4	91
		2024	8	0	0	0	0	0	0	0	0	0	0	0	8
Accidents,		Year	Jan	Feb	Mar	Apr	Мау	Jun	Jul	Aug	Sep	Oct	Nov	Dec	TOTAL
Property	8010 8015 8020	2022	19	17	20	29	20	23	16	22	16	21	21	28	252
Damage	8025 8040 8045	2023	28	34	35	20	26	33	36	40	22	31	27	27	359
Daillaye		2024	34	0	0	0	0	0	0	0	0	0	0	0	34
		Year	Jan	Feb	Mar	Apr	Мау	Jun	Jul	Aug	Sep	Oct	Nov	Dec	TOTAL
Accidents, DUI	8050 8055 8060	2022	1	0	1	1	0	0	1	0	0	0	0	0	4
		2023	1	0	0	0	1	0	0	0	2	0	0	0	4
		2024	1	0	0	0	0	0	0	0	0	0	0	0	1

West Valley Patrol Accidents Cupertino January 2024

	Jan	Feb	Mar	Apr	May	Jun	Jul	Aug	Sep	Oct	Nov	Dec	TOTAL
Injury (8000, 8005)	8												8
Property Damage (8010)	22												22
Accident, No Details (8015)	0												0
Bike / Pedestrian (8020, 8025)	1												1
Hit & Run - Injury (8030, 8035)	0												0
Hit & Run - Property Damage (8040)	11												11
Hit & Run - No Details (8045)	0												0
DUI - Injury (8050, 8055)	1												1
DUI - Property Damage (8060)	0												0
TOTAL ACCIDENTS	43	0	0	0	0	0	0	0	0	0	0	0	43
													43.0





Agenda Item

24-13028

Agenda Date: 3/14/2024 Agenda #: 8.

Subject: Report by the City of Cupertino Office of Emergency Management

Receive report by the City of Cupertino Office of Emergency Management

Presenter: Meredith Albert, Emergency Management Analyst, City of Cupertino



CITY MANAGER'S OFFICE

CITY HALL 10300 TORRE AVENUE • CUPERTINO, CA 95014-3255 TELEPHONE: (408) 777-3223 • FAX: (408) 777-3366 CUPERTINO.ORG

Public Safety Commission Report by the City of Cupertino Office of Emergency Management

Subject

Report by the City of Cupertino Office of Emergency Management

<u>Recommended Action</u> Receive report by the City of Cupertino Office of Emergency Management

Reasons for Recommendation

Review of City emergency preparedness activities: training and exercise

On March 7, 2024, OEM trained City staff in the Emergency Operations Center. The training prepared staff to switch from daily responsibilities to responding in an emergency. On March 14, 2024, City staff participated with public safety partners and community-based organizations in an exercise where a coordinated response to a catastrophic earthquake was practiced.

Review of community emergency preparedness efforts

The City published an online platform for residents to visualize current hazards impacting the City. The Hazards Dashboard is available through the Current Incidents webpage and includes evacuation numbers, power outage impacts, and weather advisories.¹

Review of emergency planning activities

Consultants are providing feedback on the existing Emergency Operations Plan with recommendations for the 2024 plan update.

The Multi-Jurisdictional Hazard Mitigation Plan (MJHMP) and the City of Cupertino Annex

¹ https://www.cupertino.org/our-city/departments/public-safety-programs/emergencymanagement/current-event-disaster-information

to this Plan will be presented to the Public Safety Commission this year before it is presented to the City Council. The Public Safety Commission presentation will also review Community Wildfire Protection Plan updates.

Review of emergency response activities

During atmospheric river and winter weather events in February 2024, OEM shared public information about severe weather hazards and protective actions. Public information is shared with the community in multiple ways during severe weather events based on the National Weather Service forecast.

<u>Sustainability Impact</u> No sustainability impact.

<u>Fiscal Impact</u> No fiscal impact.

Prepared by: Meredith Albert, Emergency Management Analyst

<u>Approved for Submission by</u> Tom Chin, Emergency Manager, Staff Liaison to the Public Safety Commission



Agenda Item

24-13029

Agenda Date: 3/14/2024 Agenda #: 9.

Subject: Commissioner's Reports

Receive Commissioners' reports